



# Lenovo Legion Y530-15ICH Keyboard Keys Replacement

This guide will fix keys that are unresponsive or have dirt trapped underneath the surface of your Lenovo Legion Y530-15ICH.

Written By: Kaylie Klausing



---

## INTRODUCTION


This guide will help users to swap out individual keys on the Lenovo Legion Y530-15ICH keyboard. This is helpful if the keys are unresponsive or have dirt trapped underneath the surface.




---

### TOOLS:

- [iFixit Opening Tools](#) (1)
-

## Step 1 — Keyboard Keys



-  Verify the device is powered off and no external devices are connected.
-  Use the opening tool to lift out the faulty key by gently pushing upwards.
-  If dirt is trapped underneath the surface of the key, gently blow compressed air into key slot.

To install a new key, place key over the slot and snap into place.